# DMG80600L104\_01WTR

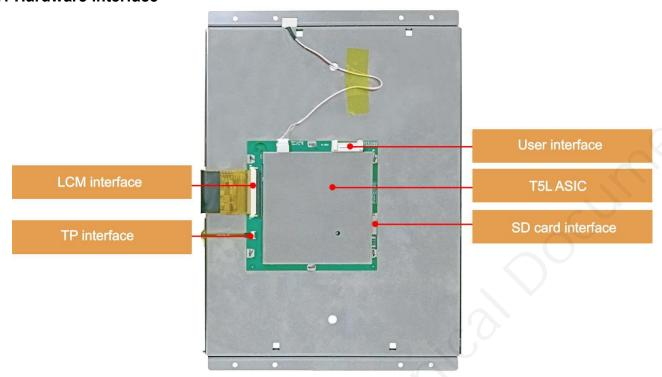
#### Features:

- Based on T5L1, Support DGUS II system/standard instruction set(TA), Consumption grade.
- 10.4-inch, 800\*600 Pixels resolution,16.7M Colors, TN TFT display.
- Resistive touch screen.



#### 1. Hardware and interface

#### 1.1 Hardware interface



Hardware interface



### 1.2 Hardware and interface description

No.	Name	Description	
1	T5L1 ASIC	Developed by DWIN. Mass production in 2019,1MBytes Nor Flash on the chip, 512KBytes used to store the user database. Rewrite cycle: over 100,000 times	
2	LCM interface	FPC60_0.5mm, RGB interface	
3	RTP interface	FPC6_0.5mm	
4	User interface	8Pin_2.0mm socket for power supply and serial communication.  Download rate(typical value): 12KByte/s	
5	Flash	16MBytes NOR Flash, for fonts, pictures and audio files. Rewrite cycle: over 100,000 times	
6	Expand Flash  Expandable to 64Mbytes NOR Flash or 48Mbytes NOR Flash+ NAND Flash (Located inside the shield)		
7	Buzzer	3V passive buzzer (Located inside the shield)	
8	SD card interface	FAT32. Download files by SD card interface can be displayed in statistics.  Download rate: 4Mb/s	
9	PGT05 interface	When product crashes by accident, you can use PGT05 to update DGUS kernel and make the product return to normal	



# 2. Specification parameters

# 2.1 Display parameters

LCD Type	TN, TFT LCD			
Viewing Angle	Normal viewing angle, 70°/70°/50°/70° (L/R/U/D)			
Resolution	800×600 pixels (0°/90°/180°/270°)			
Color	24-bit 8R8G8B			
Active Area (A.A.)	211.2mm (W) ×158.4mm (H)			
Backlight Mode	LED			
Backlight Service Life	>10000 hours (Time of the brightness decaying to 50% on the condition of continuous working with the maximum brightness)			
Brightness	200nit			
Brightness Control	0~100 grade (When the brightness is adjusted to 1%~30% of the maximum brightness, flickering may occur and is not recommended to use in this range)			
Note:You can use dynamic screen saver wallpapers to avoid afterimages caused by fixed page display				

Note: You can use dynamic screen saver wallpapers to avoid afterimages caused by fixed page display for a long time.

# 2.2 Touch parameters

Туре	RTP (Resistive touch panel)
Structure	ITO film + ITO glass
Touch Mode	Single point touch, support continuous sliding touch
Surface Hardness	3H
Light Transmittance	Over 80%
Life	Over 1,000,000 times touch



# 2.3 Serial interface parameters

Mode	UART2: ON=TTL/CMOS; OFF=RS232 (Default RS232)					
Wiode	UART4: ON=TTL/CMOS	; OFF=RS232	(Only available	after OS cor	nfiguration)	
	Test Condition	Min	Тур	Max	Unit	
	Output 1, lout =-4mA	2.7	3.2	-	V	
Voltage Level	Output 0, lout = 4mA	-	0.1	0.4	V	
	Input 1	2.4	3.3	5.5	V	
	Input 0	0	-	1.0	V	
Baud Rate	3150~3225600bps, typical value of 115200bps					
Data Format	UART2: N81 UART4: N81/E81/O81/N82 , 4 modes (OS configuration)					
Interface Cable	8Pin_2.0mm					

# 2.4 Electrical specifications

Rated Power	<5W	<5W		
Operating Voltage	6~36V, typica	6~36V, typical value of 12V		
0	370mA	VCC=12V, max backlight		
Operating Current	g Current 120mA	VCC=12V, backlight off		
Recommended power supply: 12V 1A DC				

# 2.5 Operating environment

Operating Temperature	-20℃~70℃ (12V @ 60% RH)
Storage Temperature	-30℃~80℃
Conformal coating	None
Operating Humidity	10%~90%RH, typical value of 60% RH

#### 2.6 UI

UI Version	DGUS II/TA (DGUS II pre-installed)
------------	------------------------------------

### 3. Reliability test

### 3.1 Electrostatic discharge test

Test temperature: 25°C. Test humidity: 50%RH.

Test process: the product was placed on the test bench to perform contact and air discharge in turn of the serial screen iron frame and display area as shown in Fig.3.1 below. During the experimental process, it was observed whether the screen is dead, black, white, splash, or reboot. According to the experiment results, the performance is in line with the criteria GB/T 17626.2 B level and above.



3.1 Electrostatic discharge test

Discharge Type	Discharge Value	Result
Contact discharge	±4KV	Normal operation
Air discharge	±4KV	Normal operation



### 4. Packaging & dimensions


Form Factor	247.8mm (W)×175.9mm (H)×15.9mm (T)
Net Weight	550g

#### **Packaging Standards**

Model	Dimensions	Layer	Quantity/Layer	Quantity(Pcs)
Carton1:	220mm(L)×160mm(W)×47mm (H)	-	-	
Carton2:	250mm(L)×200mm(W)×80mm (H)	-	-	-
Carton3:	320mm(L)×270mm(W)×80mm (H)	1	2	<u> </u>
Carton4:	450mm(L)×350mm(W)×300mm(H)	2	5	10
Carton5:	600mm(L)×450mm(W)×300mm(H)	2	8	16

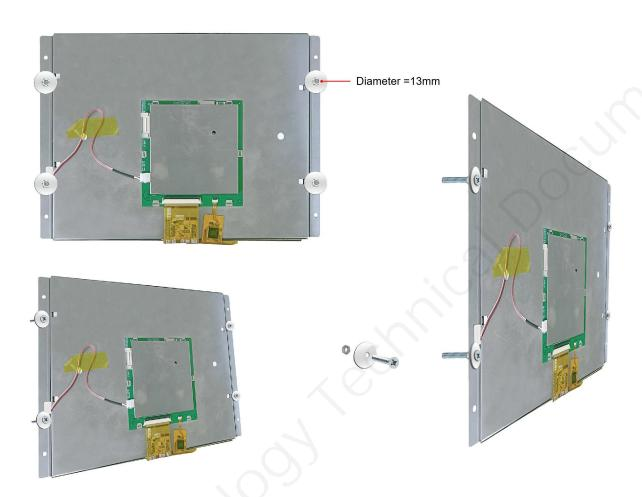
Disclaimer: The product design is subject to alternation and improvement without prior notice.

DWIN Technology 7 www.dwin-global.com



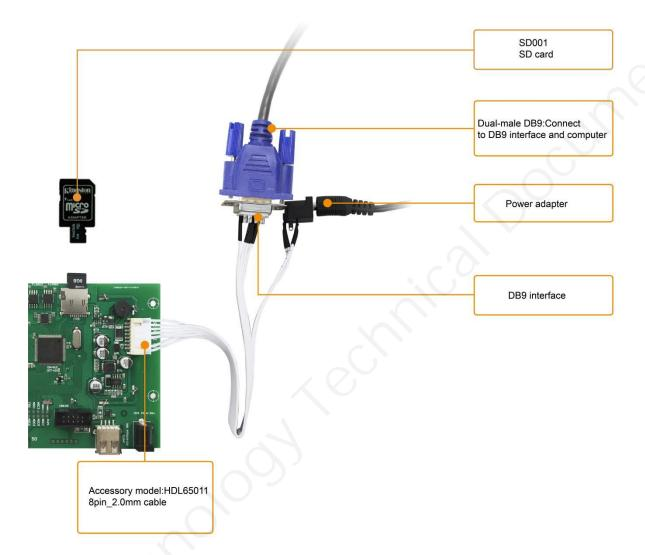
### Installation diagram

When installing and fixing, a 13mm diameter spacer is required to prevent the mounting bracket and LCD screen from separating and detaching.



# 5. Debugging tools

It is recommended for new users of DWIN smart LCMs to purchase official accessories. For more details, please refer to customer service center.



#### 6. T5L series IC features

- (1) Mature and stable 8051 core which is the most widely used with the maximum operating frequency of T5L is up to 250MHz, 1T(single instruction cycle)high speed operation.
- (2) Separate GUI CPU Core running DGUS II System:
  - High-speed display memory, 2.4GB/S bandwidth.
  - 2D hardware acceleration, the decompression speed of JPEG is up to 200fps@1280\*800 and the UI with animation and icons as its main feature is extremely cool and smooth.
  - Images and icons stored in JPEG format. Adopt Low-cost 16Mbytes SPI Flash.
  - Support CTP or RTP with adjustable sensitivity and maximum 400 Hz touch frequency.
  - 1-way 15bit 32Ksps PWM digital power amplifier driver loudspeaker, save power amplifier cost and achieve high signal-to-noise ratio and sound quality restoration.
  - 128Kbytes variable storage space for exchanging data with OS CPU Core and memory.
  - Support DGUS development and simulation on PC. Support background remote upgrade.
- (3) Separate CPU (OS CPU) core runs user 8051 code or DWIN OS system and user CPU is omitted in practical application:
  - Standard 8051 architecture and instruction set, 64Kbytes code space, 32Kbytes on-chip RAM.
  - 64 bit integer mathematical operation unit (MDU), including 64 bit MAC and 64 bit divider.
  - 28 IOs, 4-channel UARTs, 1-channel CAN, up to 8-channel 12-bit A/Ds and 2-channel 16-bit PWM of adjustable resolution.
  - Support IAP on-line simulation and debugging with unlimited number of breakpoints.
  - Upgrade code online through DGUS system.
- (4) 1Mbytes on-chip Flash with DWIN patent encryption technology ensure code and data security.
- (5) Operating temperature ranges from -40°C to +85°C(IC operating temperature customizable from -55°C to 105°C).

DWIN encourages users to design your own customized product based on T5L



#### 7. Revision records

Rev	Revise Date	Content	Editor
00	2023-03-23	First Edition	Xu Ying
01	2023-08-14	Update installation text description	Xu Ying

Please contact us if you have any questions about the use of this document or our products, or if you would like to know the latest information about our products:

Customer service Tel: +86 400 018 9008

Customer service email: dwinhmi@dwin.com.cn

DWIN Developer Forum: <a href="https://forums.dwin-global.com/">https://forums.dwin-global.com/</a>

Thank you all for continuous support of DWIN, and your approval is the driving force of our progress!